ST. JOHNS COUNTY BUILDING SERVICES DIVISION
MONTHLY RECAP REPORT

TO: Suzanne Konchan, Director, Growth Management Department

FROM: HT White, CBO, Building Official and Director of Building Services

DATE: December 5, 2017

SUBJECT: November 2017 MONTHLY RECAP REPORT

	MONTHLY COMPARISON		FY CUMULATIVE	
	November 2017	November 2016	FY 2018	FY 2017
PLANS:				
All Plans Submitted	1,268	1,196	2,686	2,081
Single Family Plans Submitted	305	223	727	473
Commercial Plans Submitted	76	97	156	178
Revisions & Resubmittals	262	231	516	427
Total Plans Reviewed	1,215	1,148	2,583	2,020
PERMITS:				
Building Permits Issued	1,401	1,196	2,856	2,105
Single Family Permits Issued	308	223	740	473
Dwelling Units From Permits Issued	308	305	740	658
Commercial Permits Issued	106	97	172	178
Total Permits Issued (all types)	3,399	3,097	7,185	5,798
MARKET VALUATION:				
Building Market Valuation	$100,674,482	$103,730,145	$239,718,694	$191,481,981
Single Family Market Valuation	$77,998,759	$66,735,827	$188,277,978	$136,769,800
Total Commercial Market Valuation	$7,707,576	$15,464,192	$21,234,343	$25,177,178
INSPECTIONS:				
Total Inspections	15,780	13,870	32,090	25,465
CERTICIATE OF OCCUPANCY - ISSUED	316	303	635	617
Total Units				

Note: "Valuation" is construction measured, excluding land, as claimed by permit applicants.

Maximum number of workdays in November 19

cc: Commissioner James K. Johns, Chairman
Commissioner Henry Dean, Vice Chairman
Commissioner Jeb Smith, District 2
Commissioner Paul Waldron, District 3
Commissioner Jay Morris, District 4
Jesse Dunn, Director of OMB

ST. JOHNS COUNTY BUILDING SERVICES DIVISION
FISCAL YEARS 2014, 2015, 2016, 2017, 2018
BUILDING PERMITS

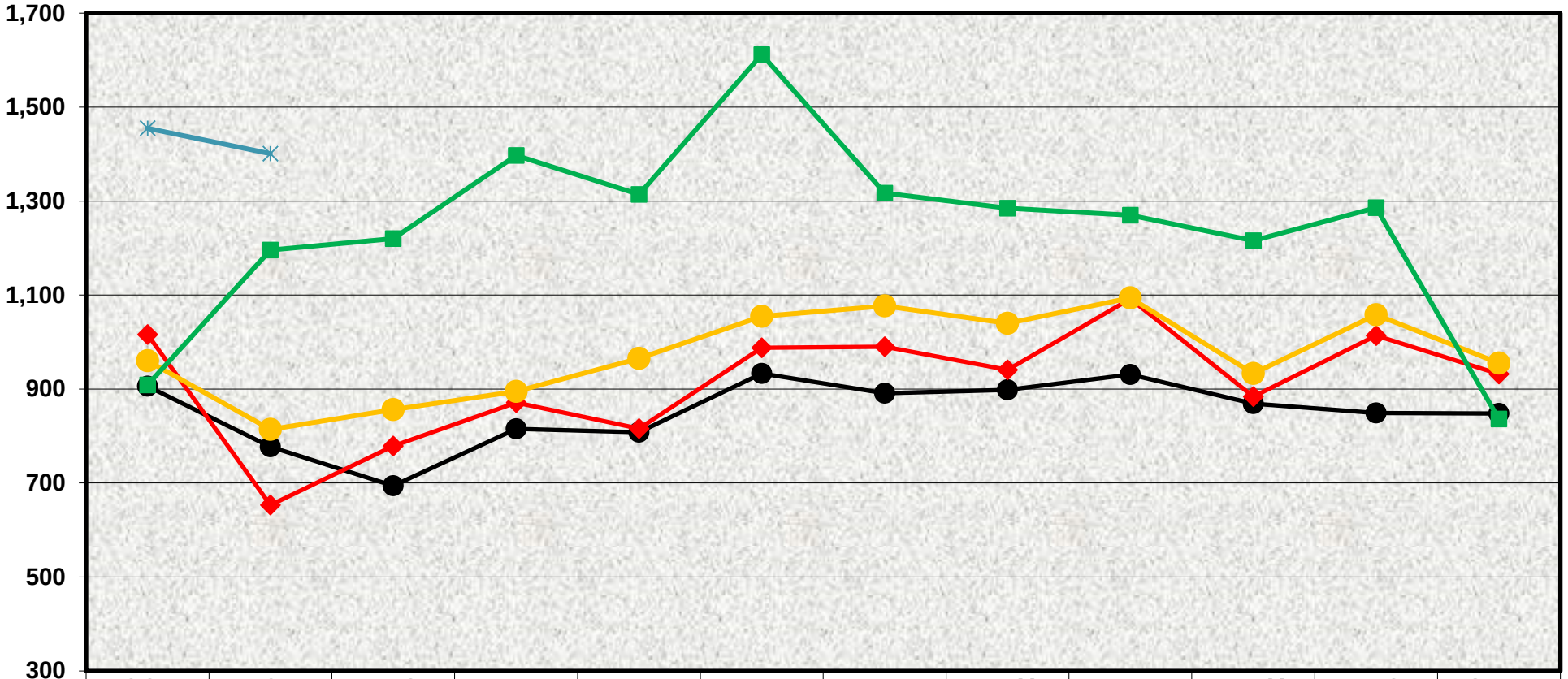

	OCT	NOV	DEC	JAN	FEB	MAR	APR	MAY	JUNE	JULY	AUG	SEPT
FY 2014	906	777	694	815	808	933	891	898	931	869	849	848
FY 2015	1,016	653	779	871	816	988	990	941	1,092	884	1,014	932
FY 2016	960	814	856	895	965	1,055	1,077	1,040	1,094	933	1,058	955
FY 2017	909	1,196	1,220	1,397	1,314	1,612	1,317	1,285	1,270	1,216	1,286	836
FY2018	1,455	1,401										

ST. JOHNS COUNTY BUILDING SERVICES DIVISION
FISCAL YEARS 2014, 2015, 2016, 2017, 2018
SINGLE FAMILY - DETATCHED AND ATTACHED PERMITS

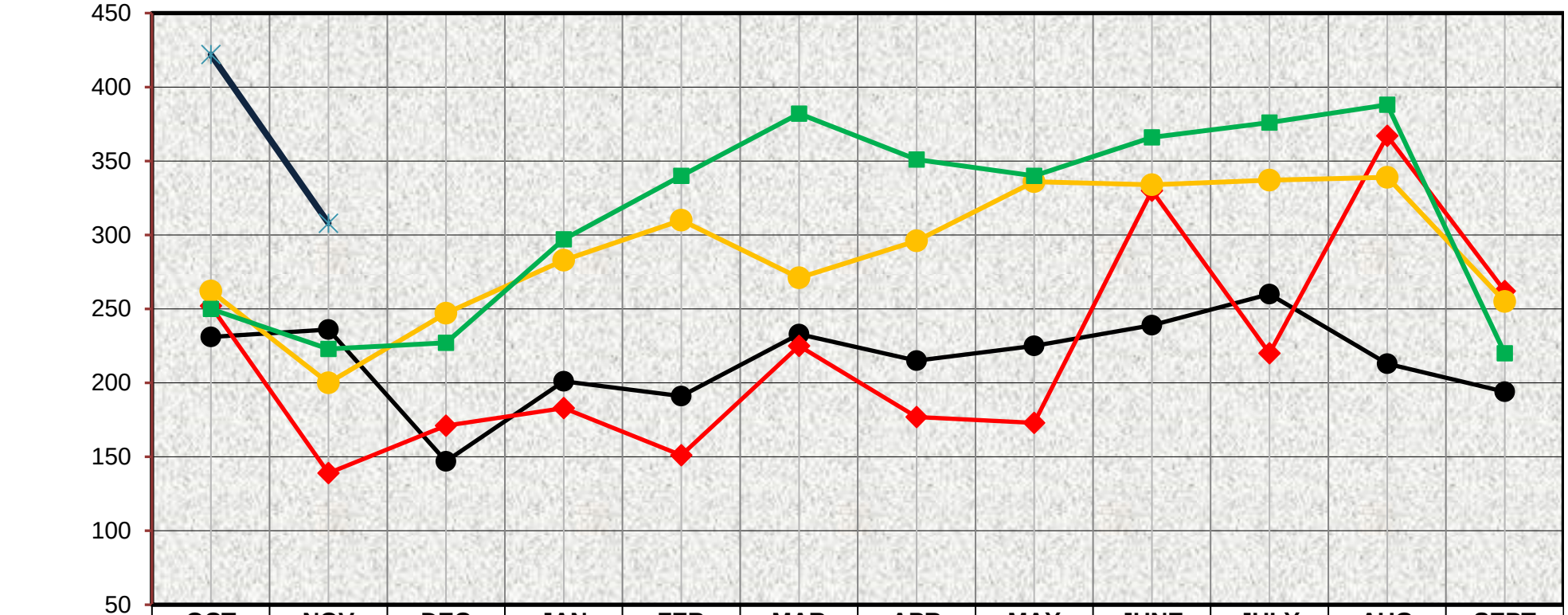

	OCT	NOV	DEC	JAN	FEB	MAR	APR	MAY	JUNE	JULY	AUG	SEPT
FY 2014	231	236	147	201	191	233	215	225	239	260	213	194
FY 2015	252	139	171	183	151	225	177	173	330	220	367	262
FY 2016	262	200	247	283	310	271	296	336	334	337	339	255
FY 2017	250	223	227	297	340	382	351	340	366	376	388	220
FY 2018	422	308										

ST. JOHNS COUNTY BUILDING SERVICES DIVISION
FISCAL YEARS 2014, 2015, 2016, 2017, 2018
COMMERCIAL PERMITS

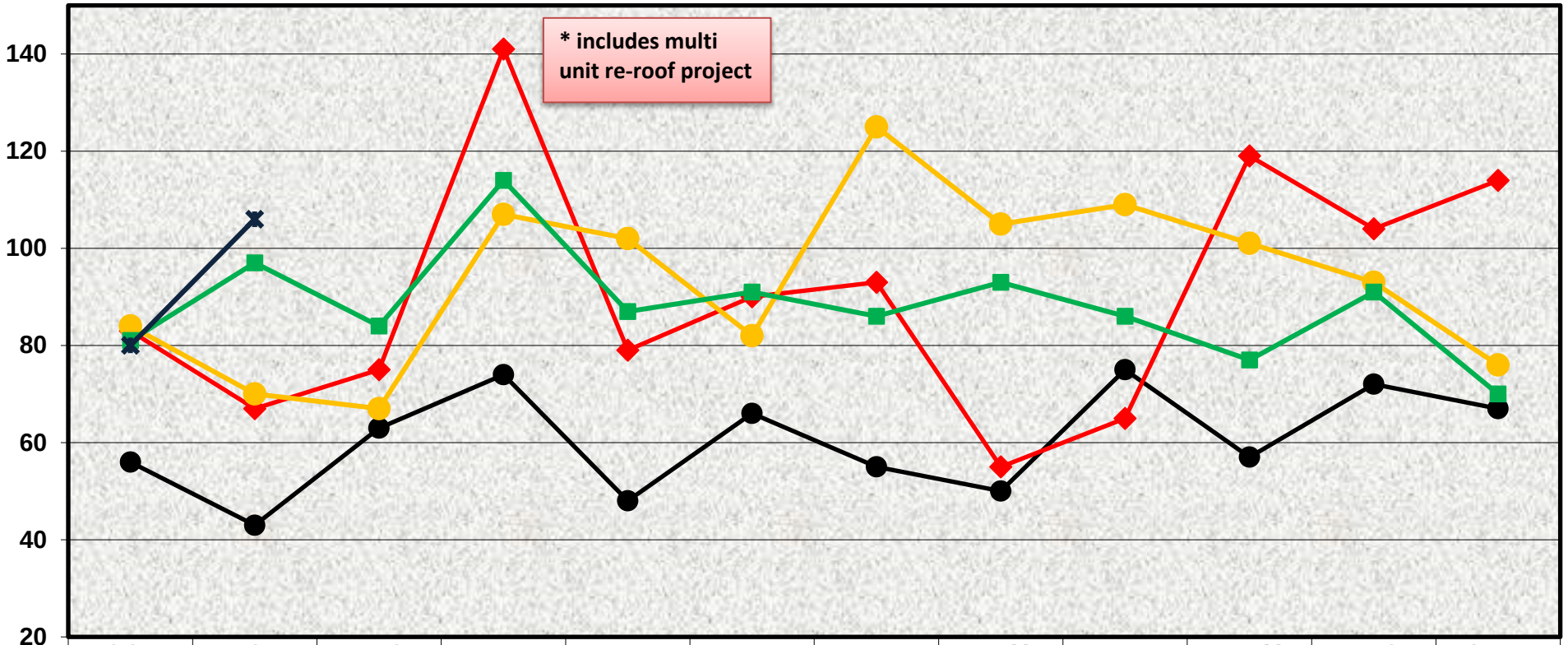

	OCT	NOV	DEC	JAN	FEB	MAR	APR	MAY	JUNE	JULY	AUG	SEPT
FY 2014	56	43	63	74	48	66	55	50	75	57	72	67
FY 2015	83	67	75	141	79	90	93	55	65	119	104	114
FY 2016	84	70	67	107	102	82	125	105	109	101	93	76
FY 2017	81	97	84	114	87	91	86	93	86	77	91	70
FY2018	80	106										

ST. JOHNS COUNTY BUILDING SERVICES DIVISION
FISCAL YEARS 2014, 2015, 2016, 2017, 2018
INSPECTIONS

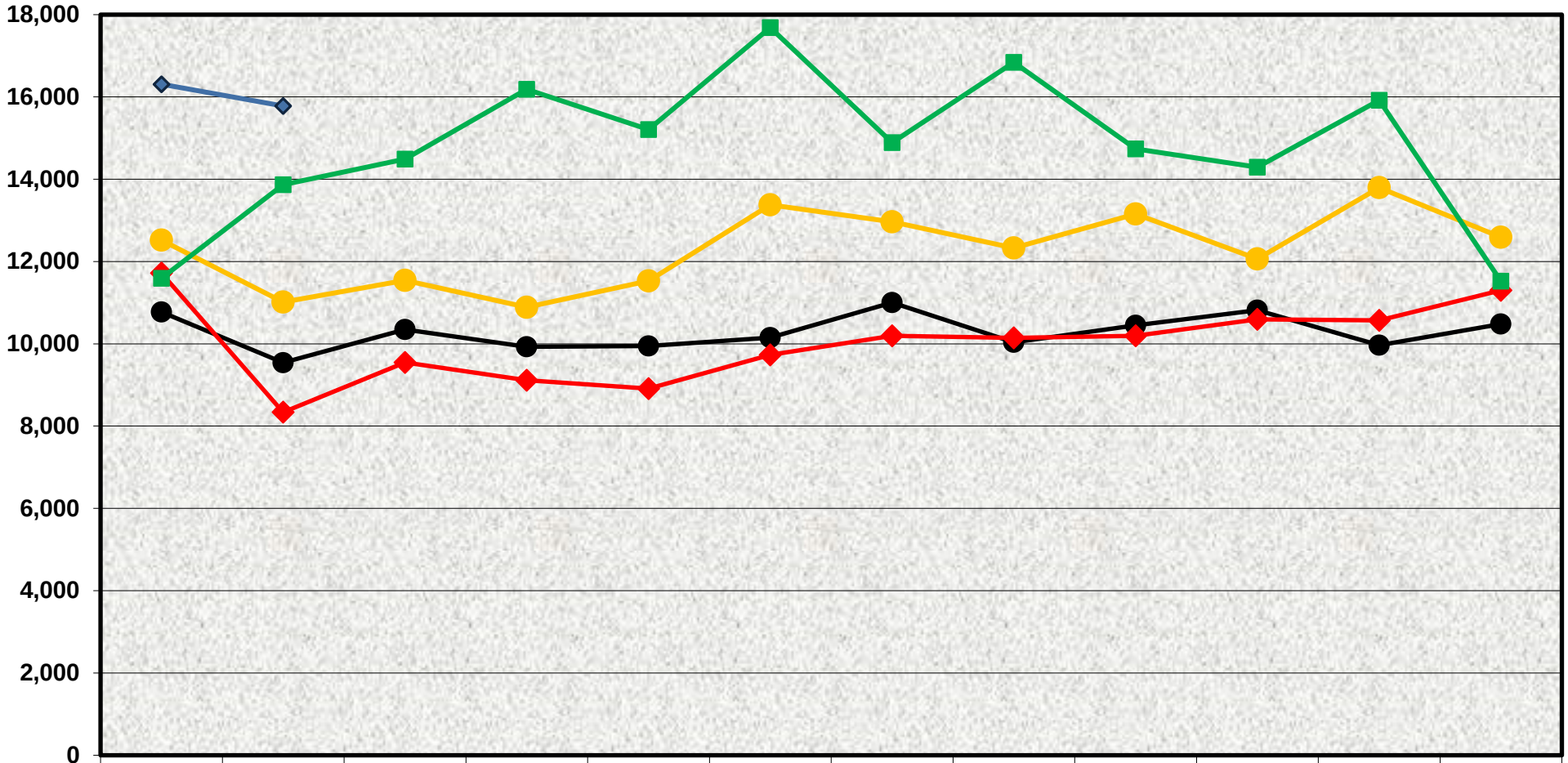

	OCT	NOV	DEC	JAN	FEB	MAR	APR	MAY	JUNE	JULY	AUG	SEPT
FY 2014	10,775	9,543	10,349	9,925	9,950	10,151	11,003	10,039	10,446	10,819	9,966	10,479
FY 2015	11,719	8,337	9,550	9,115	8,911	9,730	10,197	10,143	10,193	10,596	10,567	11,302
FY 2016	12,518	11,016	11,540	10,890	11,531	13,380	12,964	12,331	13,158	12,064	13,795	12,593
FY 2017	11,595	13,870	14,492	16,186	15,208	17,686	14,888	16,841	14,739	14,292	15,921	11,521
FY 2018	16,310	15,780										